


## **OPPORTUNITY DAY** YE/2023

26 Mar 2024

## PORT

"ALL THE RIGHT CONNECTIONS"






## TABLE OF CONTENT

- Company Overview
- Industry Update
- Financial Highlights
- Business Outlook
- Q&A





### **Disclaimers**

Some statements made in this material are forward-looking statements with the relevant assumptions, which are subject to various risks and uncertainties. These include statements with respect to our corporate plans, strategies and beliefs and other statements that are not historical facts. These statements can be identified by the use of forward-looking terminology such as "may", "will", "expect", "anticipate", "intend", "estimate", "continue" "plan" or other similar words. The statements are based on our management's assumptions and beliefs in light of the information currently available to us. These assumptions involve risks and uncertainties which may cause the actual results, performance or achievements to be materially different from any future results, performance or achievements expressed or implied by such forward-looking statements. Please note that the company and executives/staff do not control and cannot guarantee the relevance, timeliness, or accuracy of these statements.



## COMPANY OVERVIEW



## **Group Overview**

#### **Company's Vision**

"To become leader in total logistics service with innovation and solution that truly meet customer's need"

#### Terminal



STT / BBT / BBS / BCDS

1. Feeder terminal

- 2. Barge terminal and barge transportation
- 3. Container Freight Station
- 4. Container Depot

#### In-land transportation



In-land container transportation by truck fleets

#### Warehouse & Yard



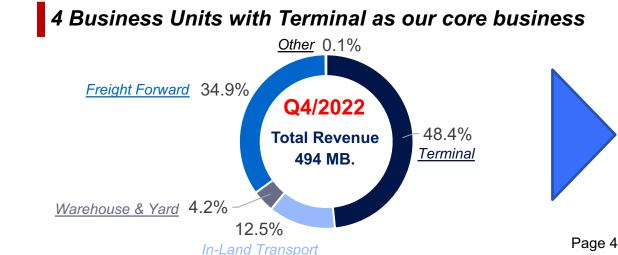
Warehouse and yard rental

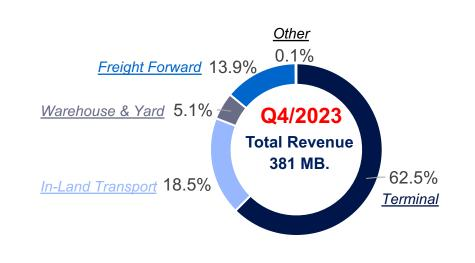
#### Others



STT

Freight forward

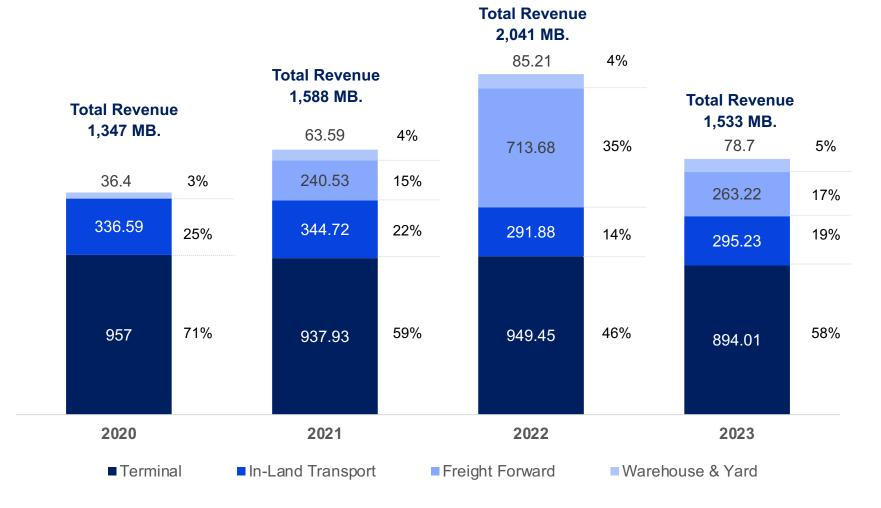




## **Group Overview**



#### Revenue by Business Units (Year-Ends)



## **Group Structure**



	SET		Sahathai Terminal (PORT)         Business       - Commercial Terminal for international and domestics uses         - Logistic services       - Logistic services         Capital       THB 511 million (Registered) THB 304 million (Paid-up)			CG SCORE: 5/5			1	
ļ	Subsidiary					Associate				
1	51.00%	99.99	%	99.99%		55.00%		40.00%		25.00%
	Bangkok Barge Terminal (BBT)	Bangkok Contair Depot Service (BCDS)	Trucki	angkok ing Service (BTS)		Bangkok River Terminal (BRT)	Se	ok Barge rvices 3BS)	Pa	Logistic ark LP)
Business	Commercial Terminal for domestic use	Empty Container Depot Services				commercial Barge Fl international port project.		t Management	Warehouses industrial pro Thailand	
Capital	THB 235 million	THB 200 million	illion THB 5 million		nillion THB 150 million (paid up 50% THB 75 million)		THB 30 million		THB 300 million	
Shareholder	Sahathai Terminal 51% MOL Liner Ltd. 49%	Sahathai Terminal 99.99%	Sahatha 99.99%	ai Terminal		Sahathai Terminal 55% Mitrphol Sugar 45%	Sahathai Te Global Thai Medlog SE/	Depot 30%	Frasers Prop Sahathai Ter	

## **Company Strategies**



### One stop logistics services











ALL THE RIGHT CONNECTIONS













### Prime Location







#### Strategic Partner









Termi	In-land	Transportation	General & Freezone Areas	Freight Forward	
		Expert in tern	ninal handling bu	siness	
Sahathai Terminal					
Feeder terminat	Operating areas	Type of Services	Types of Crane	Main Equipment	Customer References
170 m) Barge terminal (65 m per each) 1 2 2 4 1 2 2	89 of 116 Rais are utilized for Terminal handling (Lease 100%)	<ul> <li>Feeder &amp; Barge terminal</li> <li>Barge transportation</li> </ul>	<ul> <li>4 Gantry cranes</li> <li>2 Jib cranes</li> <li>2 RTG cranes</li> <li>1 Mobile harbor crane</li> </ul>	<ul> <li>Reach stackers</li> <li>Side stackers</li> <li>Yard trucks</li> <li>Material handling equipment</li> </ul>	EVERGREEN LINE

#### **Bangkok Barge Terminal**

	Operating areas	Type of Services	Types of Crane	Main Equipment	Customer References
Barge terminal 1 Berth (90 m)	39 Rais (Own 36%)	<ul><li>Barge terminal</li><li>Barge transportation</li></ul>	• 2 Jib cranes	<ul><li>Reach stackers</li><li>Yard trucks</li><li>Material handling equipment</li></ul>	CEAN NETWORK EXPRES

#### High efficiency of terminal operating system from professional platform



In-house developed software (PMS) Booking arrangement and electronic data interchange (EDI), Container depot, CFS



Purchased software (TOS) Resource optimization tool

- ✓ Efficiency on berth planning, crane scheduling, loading/unload sequencing and space planning
- ✓ Cost reduction on redundant full-time employees
  - High creditability in terminal operation to customers
- $\checkmark$  Ability to initiate terminal business in new ports in the future

Page 8

~



			Ex	pert in termin	al handling b	ousiness			
Tot	al Containe	r Through	nput (Q4)			Total Co	ontainer Thro	oughput (Yea	ar Ends)
Unit: '000 (TEUs)				<b>D</b> 0/ <b>M</b> - <b>M</b>	Unit: '00	00 (TEUs)			00/ 1/- 1/
600			+24.58% YoY		500,000			-5.28% YoY	
500					450,000				
500					400,000	122,559	75,257	47.000	
400 123	75				350,000			47,626	37,519
		48			300,000				
300					250,000				
200					200,000	352,077	349,152	341,347	330,919
356	349	341		5	150,000				000,010
100			12		100,000				
			72	100	50,000				
- 2020	2021	2022	Q4/2022	Q4/2023		2020	2021	2022	2023

Remark: Container throughput on the Company, BBT, and service provided to other ports

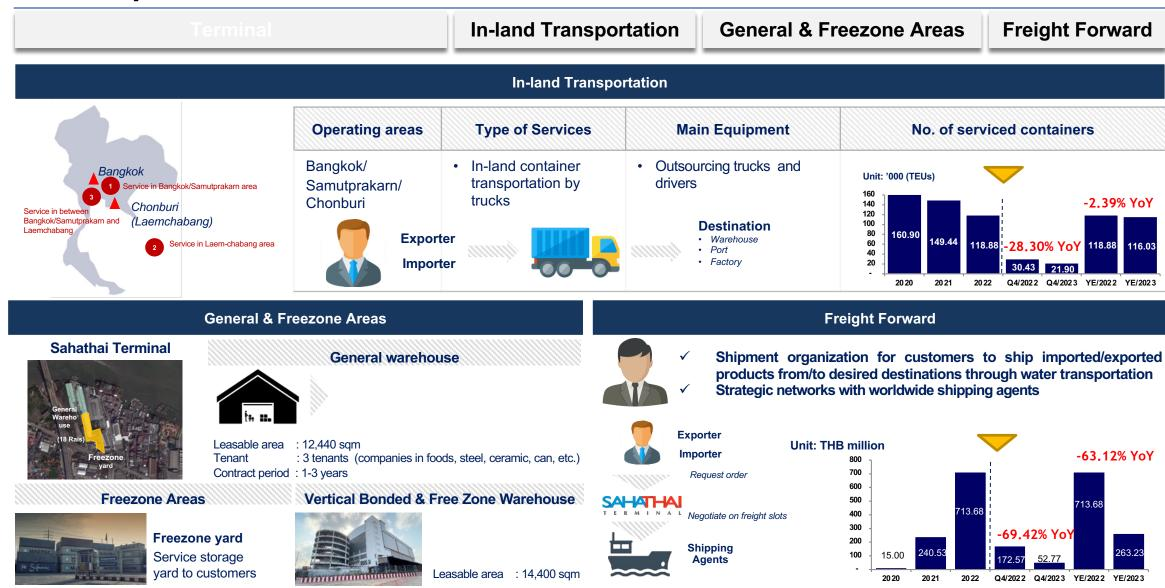
Page 9

Remark: Container throughput on the Company, BBT, and service provided to other ports



Terminal		In-land Transp	ortation General & F	reezone Areas Freight Forward		
		Container Frei	ight Station			
Sahathai Terminal	Operating areas	Type of Services	Main Equipment	Container Throughput		
CFS (Stuffing) (12 Rais) Container Yard (LCL) (Unstuffing)	12 Rais (Lease 33% Own 66%) Shippe	Stuffing     Unstuffing     Stuffing	Outsourcing equipment and workers  LCL/FCL  Exported goods	Unit: '000 (TEUs) 5.93 2.74 40 3.06 45.45 45.56 3.12 -11.42% YoY 0.68 0.61 33.12 30.91		
	Consignee	LCL/FCL Unstuffing	Imported goods	9.58 8.48 2020 2021 2022 Q4/2022 Q4/2023 YE/2022 YE/2023		
Bangkok Container Depot Service	Operating areas	Type of Services	Main Equipment	No. of serviced containers		
	37 Rais (Own 100%)	<ul> <li>Cleaning</li> <li>Repair &amp; Maintenance</li> <li>Lifting</li> <li>Storage</li> </ul>	Outsourcing equipment and workers	Unit: '000 (TEUs) +11.87% YoY +11.87% YoY 200 150 100 100 245.92 223.47 208.83 +24.02% YoY 208.83 233.62 49.91 61.90 2020 2020 2020 2021 2022 Q4/2022 Q4/2023 YE/2022 YE/2022		







**Container Throughput - Depot** 

#### **Capacity Utilization**

#### **Container Throughput - Sahathai**

125

100

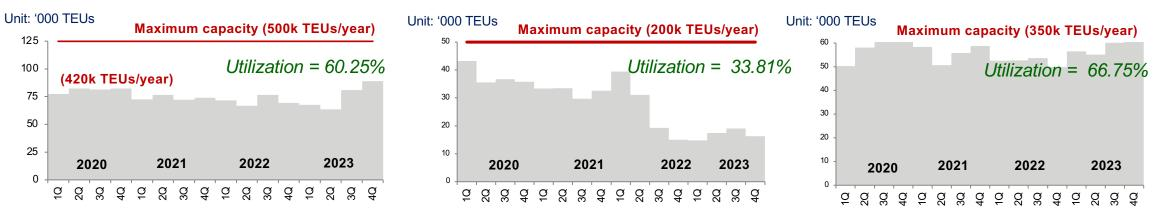
75

50

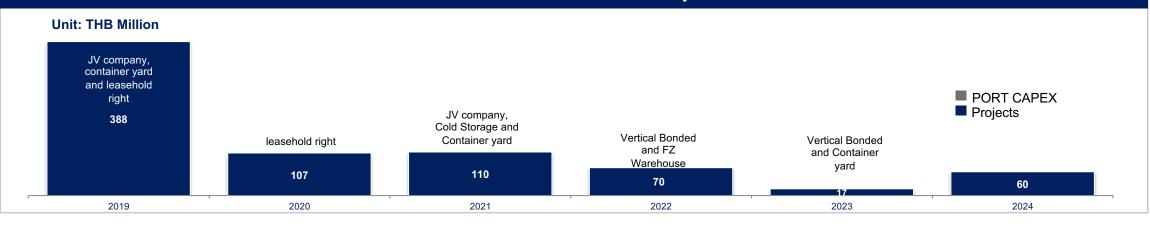
25

0

#### **Container Throughput - BBT**




#### **CAPEX** in new assets for better performance



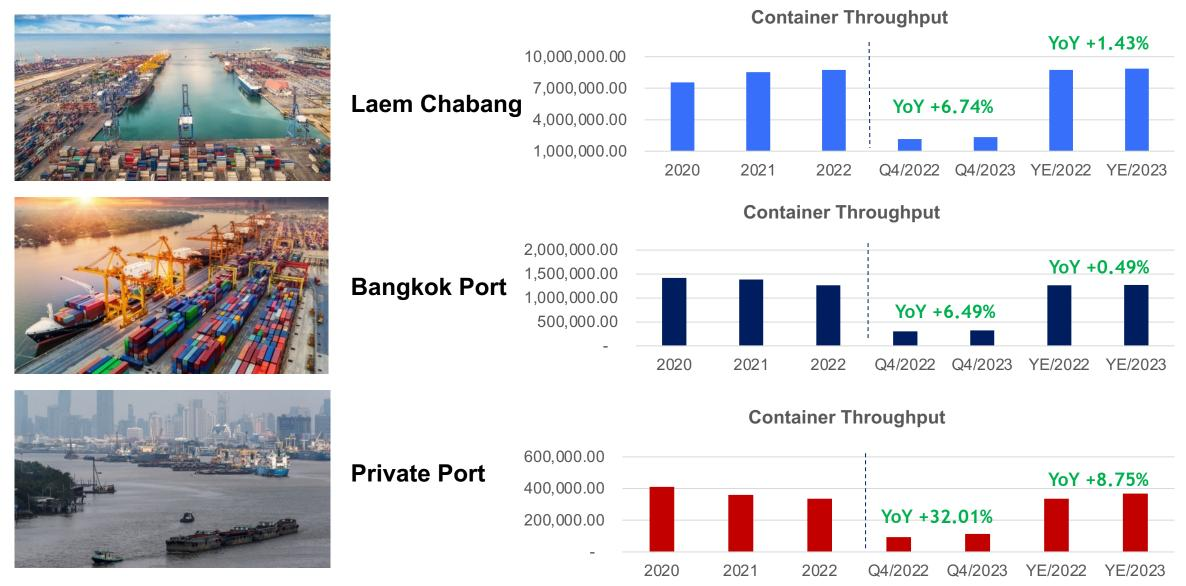


## INDUSTRY UPDATE



## **Industry Update – Thailand**

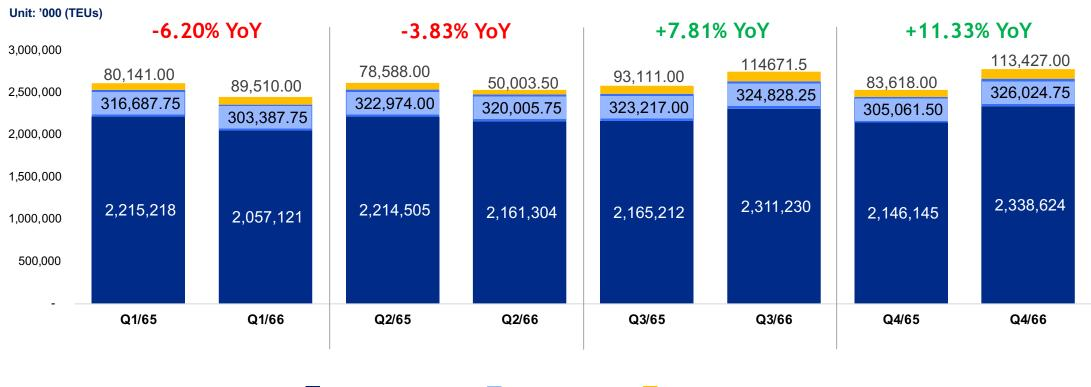




Source : BSAA

Page 14





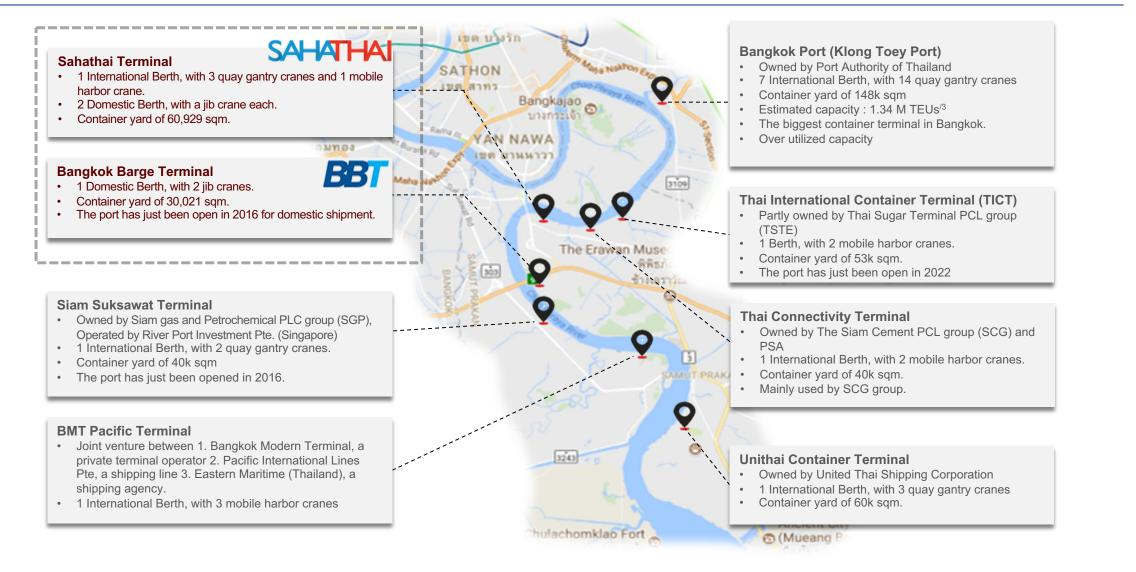
#### Industry Container Throughput by Quarters 2022/2023

Laemchabang Port 📃 Bangkok Port

Private Wharves

#### Industry Update - Terminal Operators in Chao Phraya River





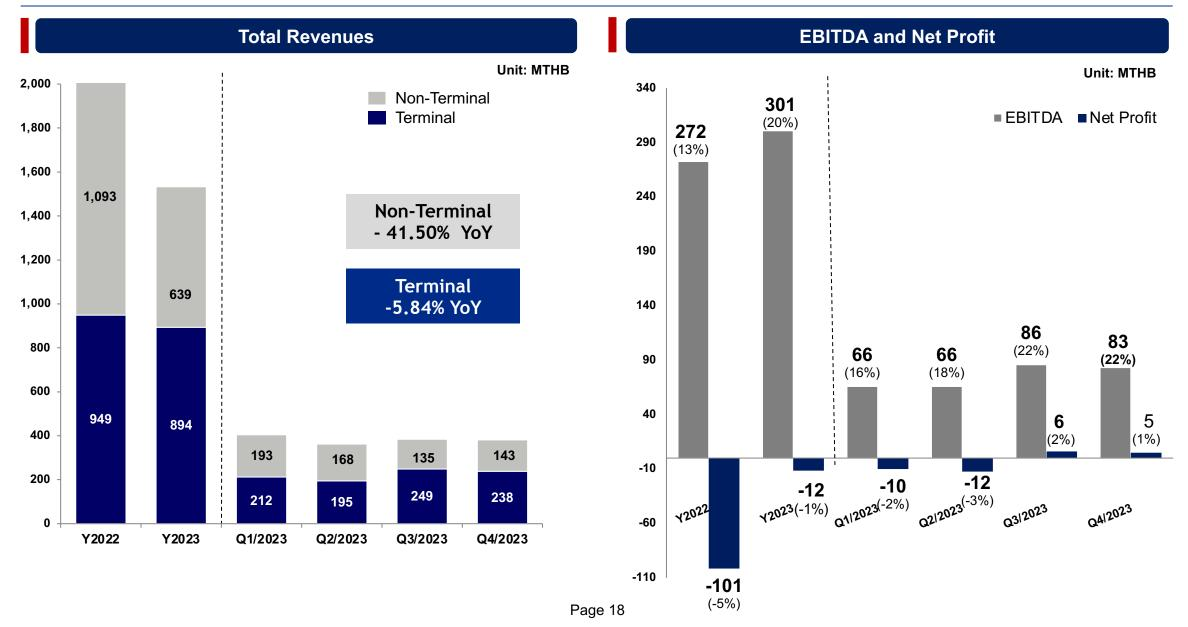


## FINANCIAL HIGHLIGHT



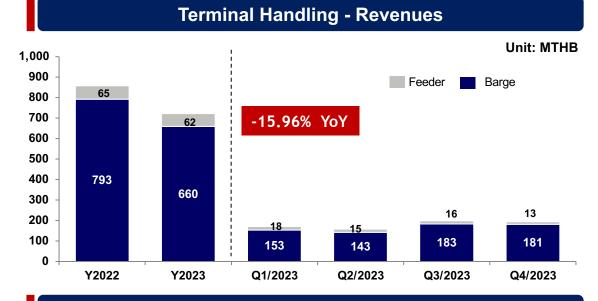
## **Overall performance – Consolidated**





### **Terminal Activities**

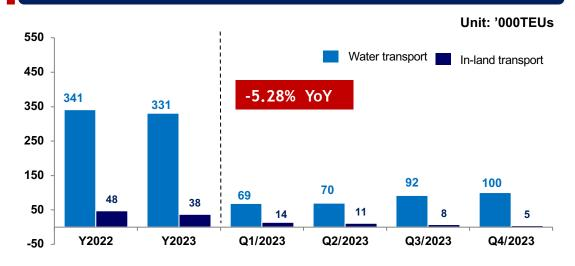




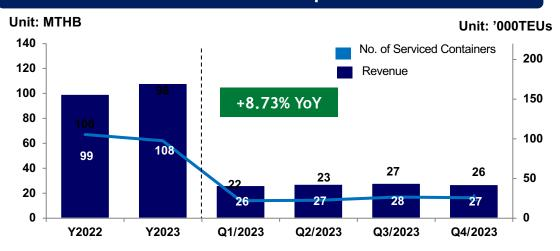
CFS/LCL



#### **Terminal Handling - Container Throughput**

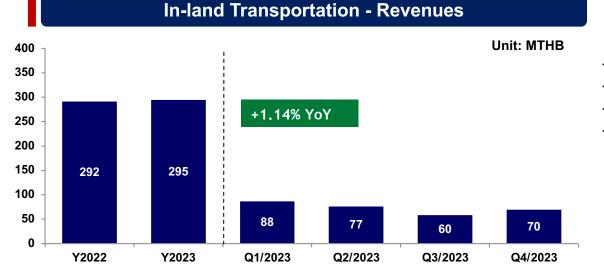


**Container Depot** 

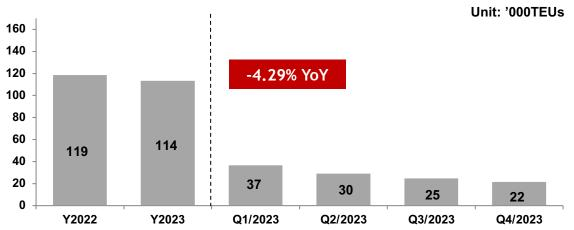


### **Non-Terminal Activities**

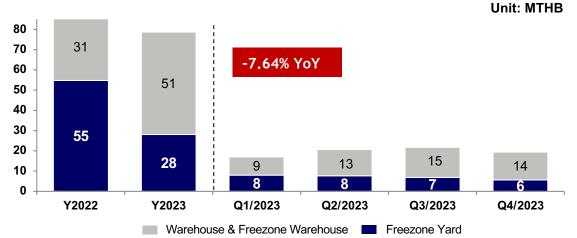


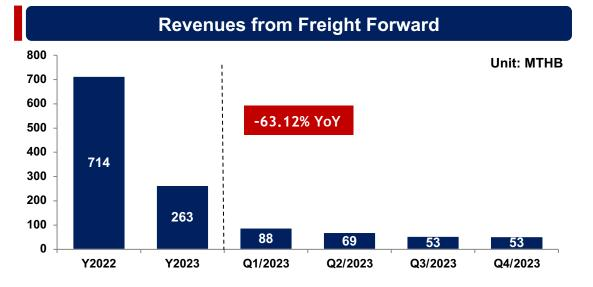


#### In-land Transportation - Serviced Containers



#### **Revenues from Warehouse & Yard**



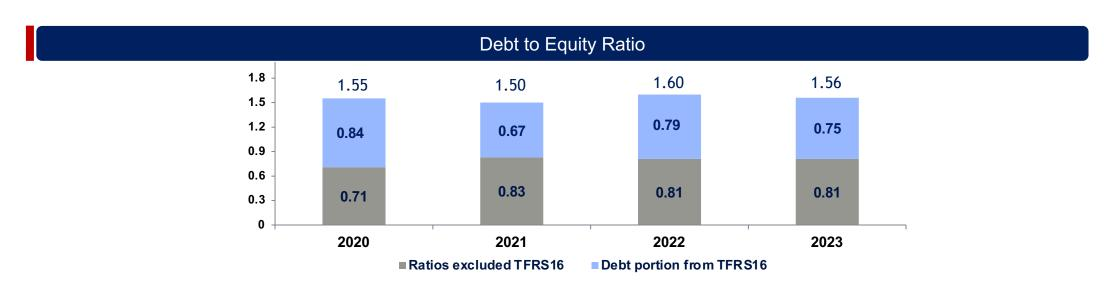


Page 20

### **Overall Financial Position**



Financial Position – December 31, 2023										
ASSETS	Others 221.14 (7%)	Fixed Assets 1,734.80 (52%)		ROU         160.19 (5%)         C           1,154.23 (34%)         (34%)         (34%)						
			r Liabilities 136.13 (4%)	118	Other Payables 8.20 %)					
LIABILITIES & EQUITY		Equity 1,354.08 (40%)	Lease	liabilities )33.39 )1%)	IBD 716.74 (21%)					





# BUSINESS OUTLOOK



## **Business Expansion**



### Bangkok Logistic Park

Warehouses and industrial properties Planned opening in 2H/2024





## **Business Expansion**


























For more information, Please visit our website: http://sahathaiterminal.com or contact us at <u>wachirawit.p@sahathaiterminal.com</u> Tel. +66 (0) 2386 8000 # 1402

## THANK YOU

ALL THE RIGHT CONNECTIONS