

OPPORTUNITY DAY Q3/2024

4 December 2024

PORT

"ALL THE RIGHT CONNECTIONS"






TABLE OF CONTENT

- Company Overview
- Industry Update
- Financial Highlights
- Business Outlook
- Q&A





Disclaimers

Some statements made in this material are forward-looking statements with the relevant assumptions, which are subject to various risks and uncertainties. These include statements with respect to our corporate plans, strategies and beliefs and other statements that are not historical facts. These statements can be identified by the use of forward-looking terminology such as "may", "will", "expect", "anticipate", "intend", "estimate", "continue" "plan" or other similar words. The statements are based on our management's assumptions and beliefs in light of the information currently available to us. These assumptions involve risks and uncertainties which may cause the actual results, performance or achievements to be materially different from any future results, performance or achievements expressed or implied by such forward-looking statements. Please note that the company and executives/staff do not control and cannot guarantee the relevance, timeliness, or accuracy of these statements.



COMPANY OVERVIEW



Group Overview



Company's Vision

"To become leader in total logistics service with innovation and solution that truly meet customer's need"

Warehouse & Yard

STT

Warehouse and yard rental

Terminal



STT / BBT / BBS / BCDS 1. Feeder terminal

- 2. Barge terminal and barge transportation
- 3. Container Freight Station
- 4. Container Depot

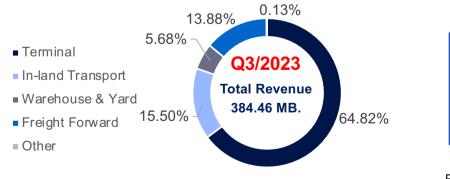
4 Business Units with Terminal as our core business

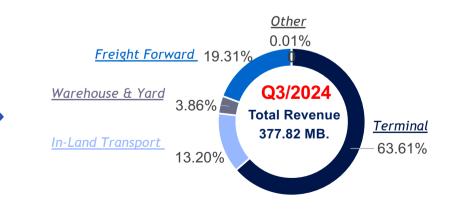
In-land transportation

BTS

In-land container transportation by

truck fleets





Others

STT

Freight forward

Page 4

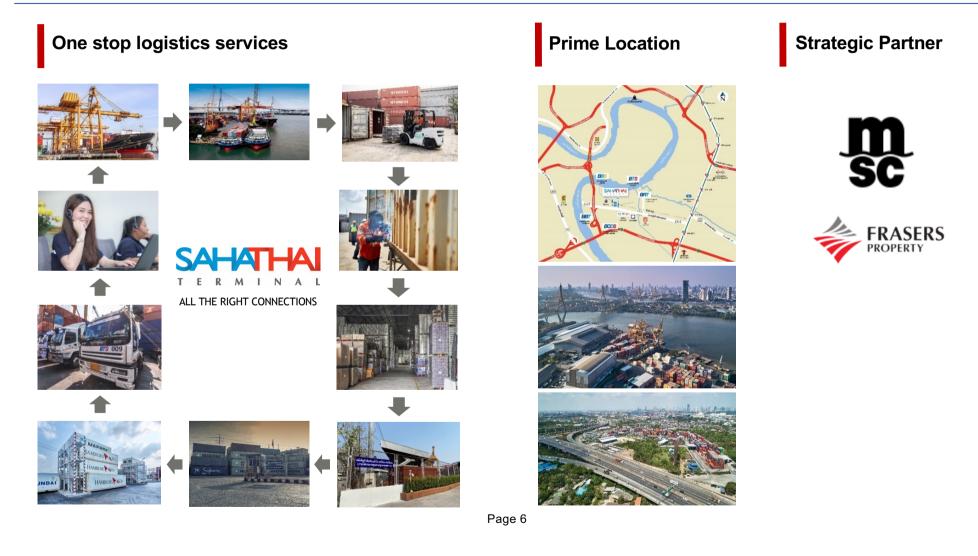
Group Structure



		Sa	hathai Terminal (POR				
			Business - Commercial Terminal for inter and domestics uses - Logistic services				
			THB 511 million (Registere THB 304 million (Paid-up)	ed)			
	Subsidiary			Associ	ate		
	99.99%	99.99%	99.99%		40.00%	25.00%	
	Bangkok Barge Terminal (BBT)	Bangkok Container Depot Service (BCDS)	Bangkok Trucking Service (BTS)		gkok Barge Services (BBS)	Bangkok Logistic Park (BLP)	
Business	Commercial Terminal for domestic use	Empty Container Depot Services	In-land Transportation	Barge FI	eet Management	Warehouses and industrial properties in Thailand	
Capital	THB 235 million	THB 200 million	THB 5 million	THB 30	million	THB 300 million	
Shareholder	Sahathai Terminal 99.99%	Sahathai Terminal 99.99%	Sahathai Terminal 99.99%		Terminal 40% hai Depot 30% SEA 30%	Frasers Property 75% Sahathai Terminal 25%	

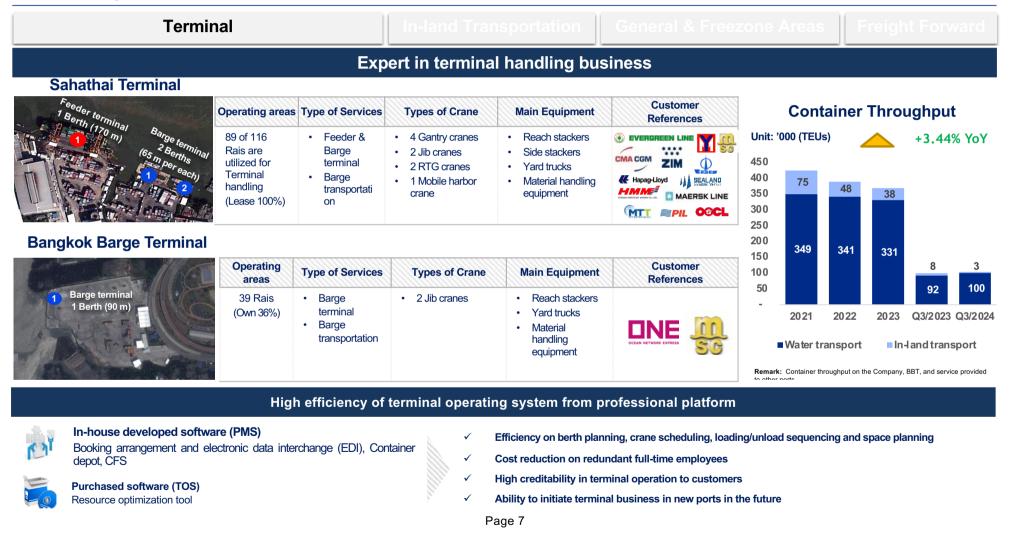
Company Strategies





One-stop Solution Provider

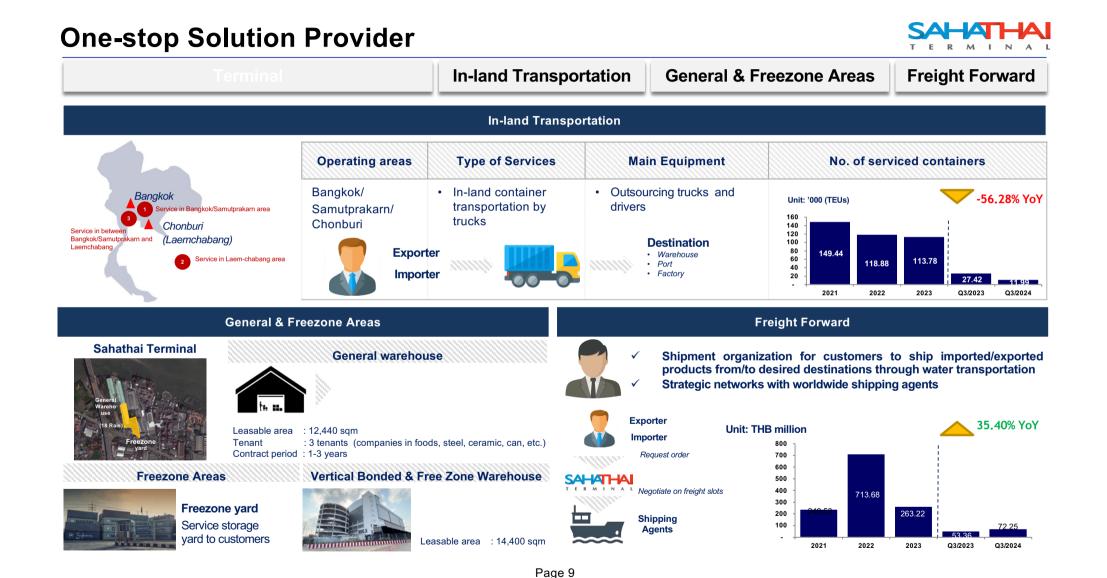




One-stop Solution Provider

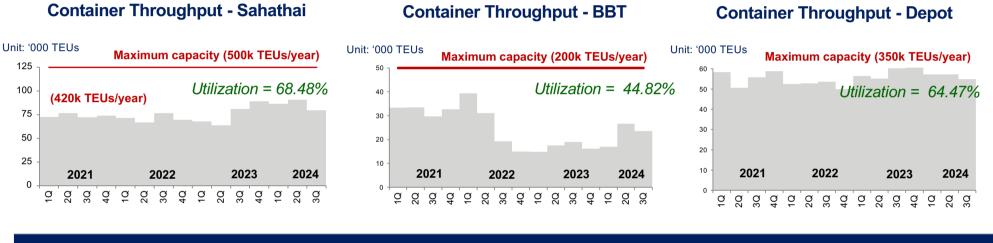


Terminal		In-land Transportation General &		Freezone Areas	Freight Forward	
		Container Freig	ght Station			
Sahathai Terminal	Operating areas	Type of Services Main Equipment		Container Throughput		
	12 Rais (Lease 33%	StuffingUnstuffing	Outsourcing equipment and workers	Unit: '000 (TEUs)	-2	2.34% YoY
CFS (Stuffing) (12 Rais)	Own 66%)		LCL/FCL	40 30 45.56	3.40	 Unstuffing Stuffing
Container Yard (LCL) (Unstuffing)	Shipper Consignee	nulline	Exported goods	0 33.12 2021 2022	30.91 1.01 10.69 2023 Q3/2023	1.48 7.61 Q3/2024
		Container D	Depot			
Bangkok Container Depot Service	Operating areas	Type of Services	Main Equipment	No. of ser	viced containers	
	37 Rais (Own 100%)	 Cleaning Repair & Maintenance Lifting Storage 	Outsourcing equipment and workers	Unit: '000 (TEUs) 250 200 150 223.47 208.83 50 - 2021 2022	-8 233.62 60.16 2023 Q3/2023	.87% YoY 54.83 Q3/2024

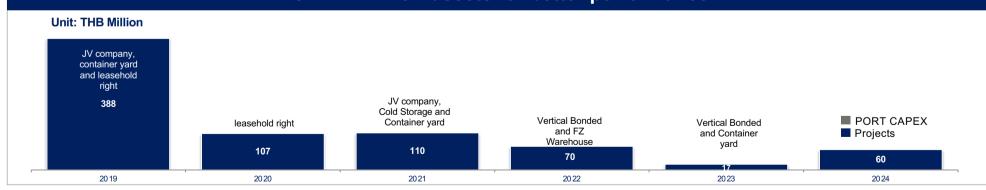




Capacity Utilization







Page 10



INDUSTRY UPDATE



Industry Update – Thailand





2021

2022

2023

Q3/2023

Q3/2024

Source : BSAA

Page 12



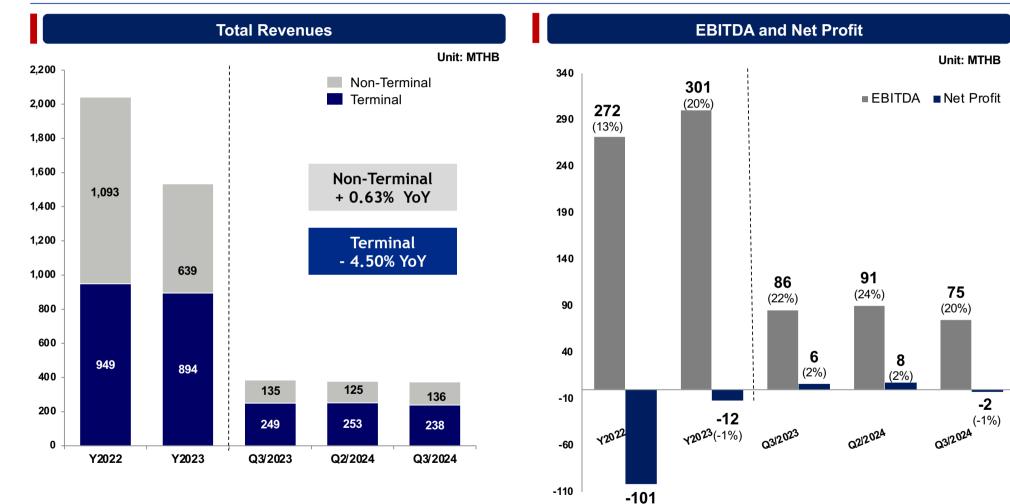
FINANCIAL HIGHLIGHT



Overall performance – Consolidated



-2



Page 14

(-5%)



Terminal Activities

80

60

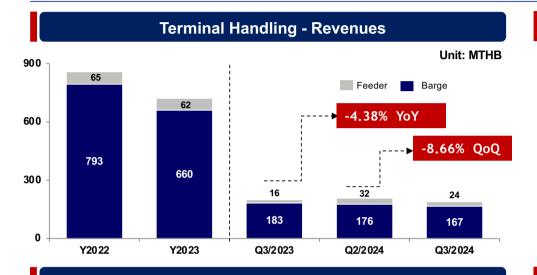
40

20

0

Y2022

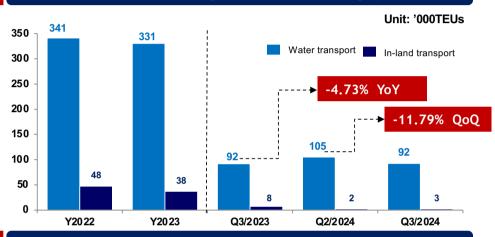
Y2023



CFS/LCL Unit: MTHB 37 34 No. of Serviced Containers Revenue -27.12% YoY +23.64% QoQ 69 65 12

22

Q3/2023



Terminal Handling - Container Throughput

Container Depot



Page 15

Unit: '000TEUs

9

16

Q3/2024

7 ¦

13

Q2/2024

40

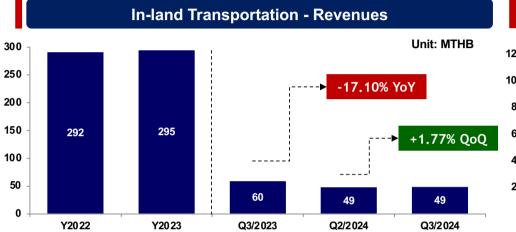
30

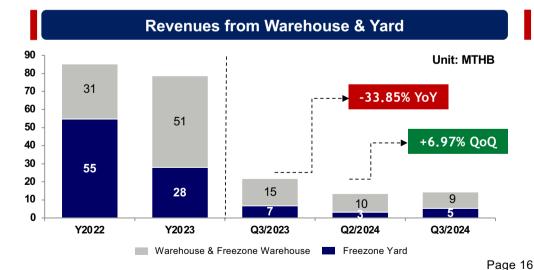
20

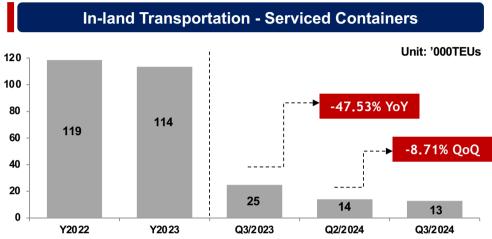
10

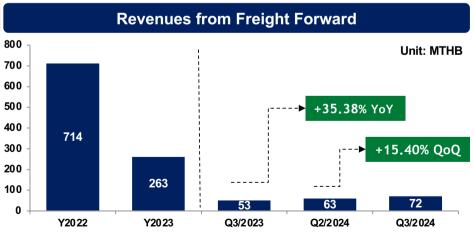
0







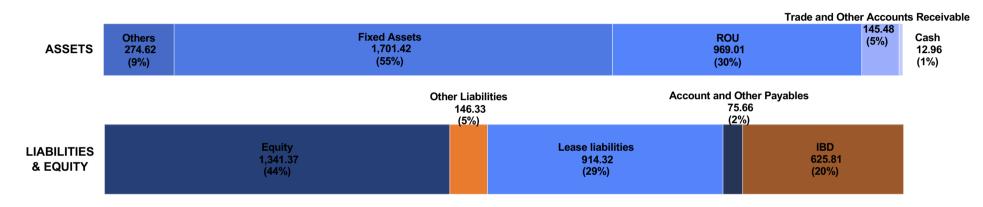


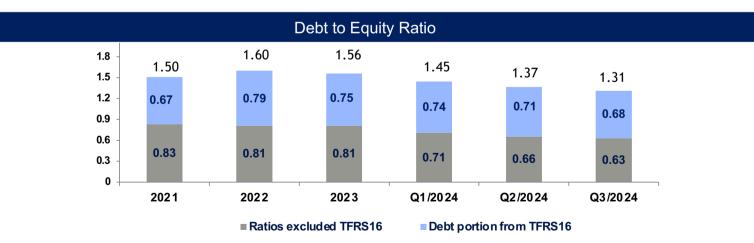


Non-Terminal Activities

Overall Financial Position










Page 17



BUSINESS OUTLOOK



Business Expansion



Bangkok Logistic Park

Warehouses and industrial properties

Planned opening 01/2024 Current Presale: 80% Occupancy





Business Expansion

















Q&A





For more information, Please visit our website: http://sahathaiterminal.com or contact us at <u>wachirawit.p@sahathaiterminal.com</u> Tel. +66 (0) 2386 8000 #1402

THANK YOU

ALL THE RIGHT CONNECTIONS